Conflict of interest declaration

Manuscript Information:	
Journal:	
	Dear Author,
Manuscript Title:	Please
	– read this form carefully,
Manuscript Number:	– check all manuscript informatior – sign this form with your digital signature and
Authors:	- reply to the e-mail with which you received this document and leave the subject unchanged.
Corresponding author's contact data:	
Corresponding author's e-mail address:	
Contact at the publishers:	
E-mail address at the publishers:	
Declaration on possible conflicts of interest due to eco	nomic or personal ties

Economic or personal relationships between authors and organizations can lead to a conflict of interest. The disclosure of such relationships is required to complete the process of the publication of manuscripts in our journals. To obtain maximum transparency all potential conflicts of interest from the past 3 years should be disclosed.

As the corresponding author of the manuscript you are requested to submit the completed and signed declaration on behalf of all authors to the editorial office at the same time as the manuscript is submitted.

The declaration is a necessary precondition for the acceptance of the manuscript and its publication. For further details on how to make the declaration please click the button "Information on possible conflicts of interest".

I declare that the authors have not had any economic or personal ties as outlined in "Information on possible conflicts of interest" during the past 3 years.

The authors hereby declare the following conflicts of interest as outlined in "Information on possible conflicts of interest" (for further information, please click the button)





Digital Signature



Conflict of interest declaration

Dear Author.

Economic or personal ties between authors and organizations can lead to a conflict of interest. The disclosure of such ties serves to objectify the process of the publication of articles in our specialist journals. To obtain maximum transparency possible ties from the past 3 years are disclosed to the readers.

A possible conflict of interest as defined by the International Committee of Medical Journal Editors (ICMJE, www.icmje.com) as well as some scientific societies exists if an author has economic or personal ties to enterprises in the health industry (e.g., pharmaceutical products or medical devices industry), commercially-oriented institutions or insurance companies which could be positively or negatively affected by the publication of his/her project. Economic ties include membership on advisory boards, employment relationships, travel expense subsidies, professional fees, ownership of shares or interests, research subsidies or other third party funds. Personal ties exist among other things when ties to someone exists whose economic or intellectual interests are affected by the article (e.g., family ties, partnerships or personal relationships with representatives of an enterprise of the health industry). The membership in specialist societies or professional associations which are affected by the article may also establish a conflict of interest. This shall apply accordingly to particular scientific or personal interests relevant to the article e.g., political, academic (e.g., allegiance to particular "schools").

The corresponding author of an article is requested to submit the filled in and signed declaration on behalf of all authors to the editorial office at the same time as the article.

The declaration is a necessary requirement for a subsequent publication.

Your information on this form sheet is published together with your article at an adequate place (e. g., at the end of the article or in the imprint), for example in the following way:

- Declaration on possible conflicts of interest:
 The authors declare that no conflicts of interest exist.
- Declaration on possible conflicts of interest:
 The authors declare that they ... (e.g., "were employed on an advisory board of XY" / "have received research subsidies from XY" / "have received lecture fees from XY") in the past 3 years.

Should you have any further questions, please do not hesitate to contact us! Therefore please use the contact data of the manuscript submission.

Many thanks!



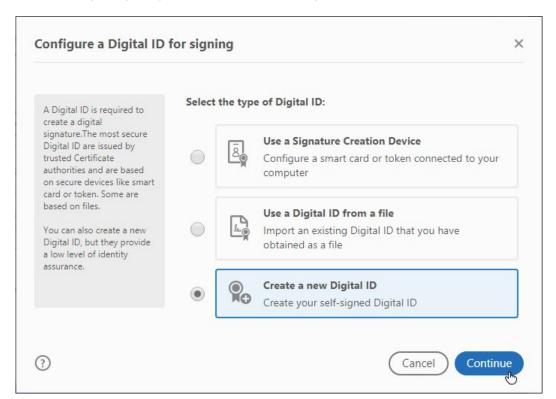
How to Set Up a Digital Signature in Adobe Reader or Adobe Acrobat

Please note: depending on the version of the Adobe program, the depiction of the dialog boxes and the wording can vary. The following screenshots were taken from Adobe Acrobat Reader DC.

To begin the digital ID setup process simply click in the appropriate signature field. Select "Configure Digital ID".

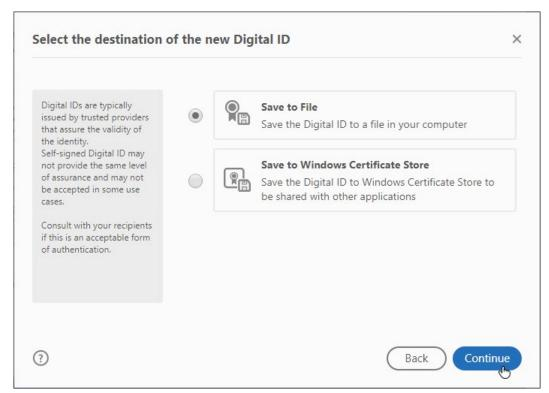


In the following dialog box, please select "Create a new Digital ID" and click Continue.

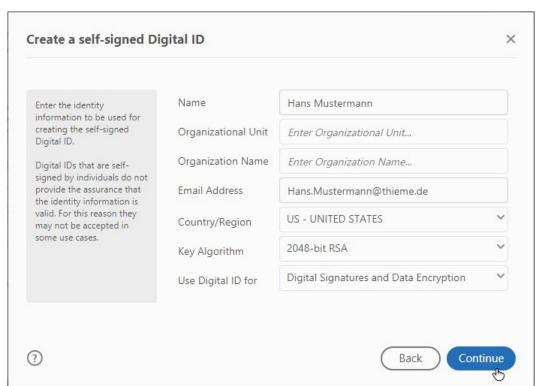




Specify where you are going to store the digital ID – select "Save to File" and click Continue.



Type in your personal information (name, organization unit, organization name and email address, country) in all fields and click Continue.



Enter a file location for your new Digital ID file – either use the default location or enter a different location if you prefer. Then create and enter a password for the ID into both password fields and click Save.

